yearly comparison

What the report shows: The cumulative allocated gifts throughout a year, broken down by months and compared to previous year's cumulative figures.

What the chart shows: Cumulative allocated gifts shown by month and compared to previous years.

Date from: This report automatically compares gifts from 1 January 2007. You can change this date to a later date, but please keep in mind that for the most useful comparison the start date should be at the start of the year. When inputting the date manually (without using the calendar), click view report twice.

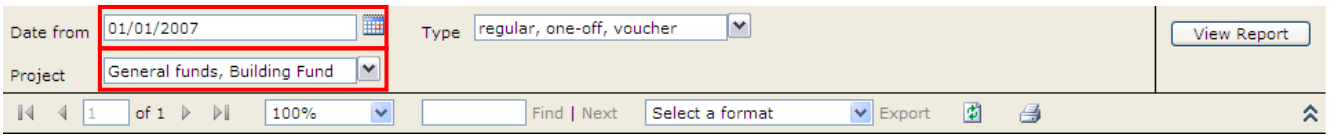

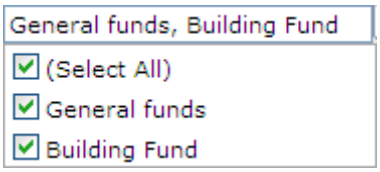

Project: The report will automatically show the allocated gifts made to each project, however you can un-tick the projects you do not wish to see.

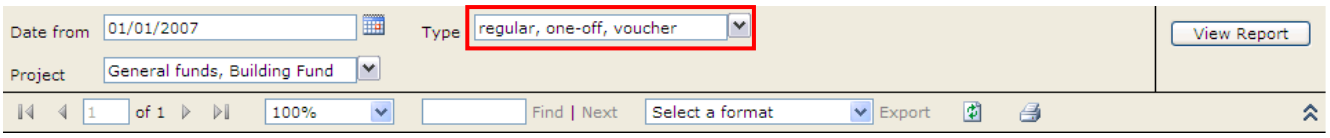

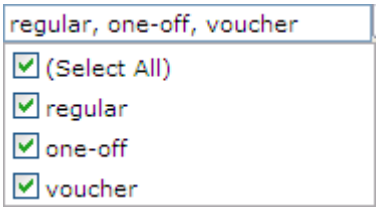

Type: The report and graph automatically show each type of allocated gift. If you would like to view the allocated gifts for a particular type then just un-tick the gifts you do not want to include in the report and chart.

Report example:

yearly cumulative comparison of allocated gifts

Project(s): General funds

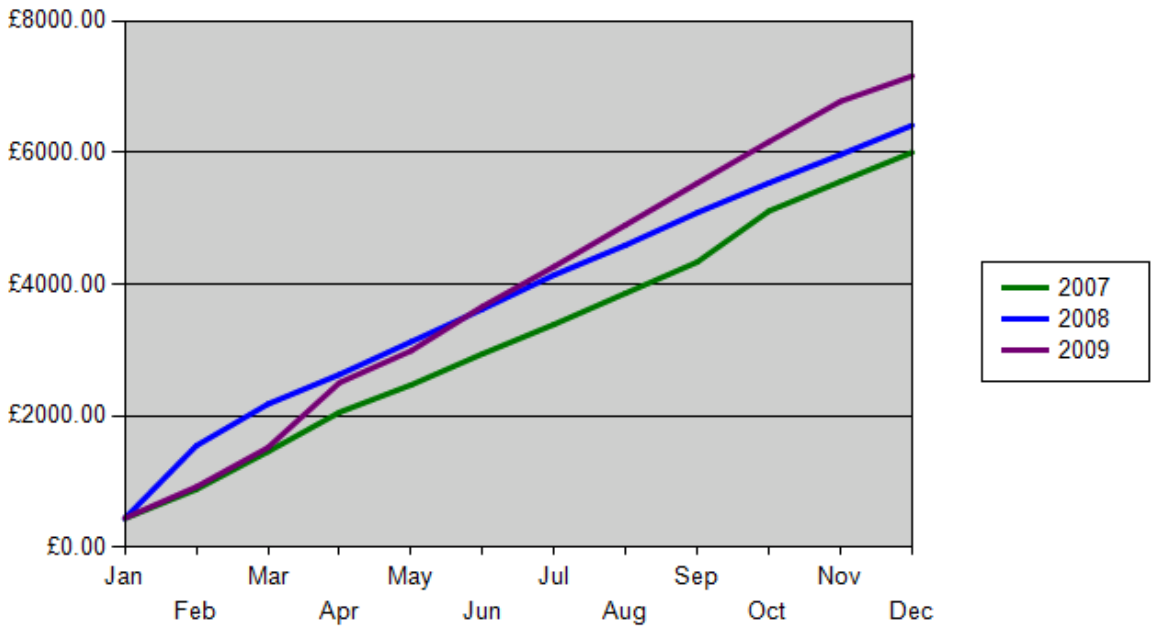

	Month	Amount	Annual cumulative amount
2009	Jan	£449.93	£449.93
	Feb	£473.71	£923.64
	Mar	£596.47	£1,520.11
	Apr	£985.98	£2,506.09
	May	£483.63	£2,989.72
	Jun	£674.34	£3,664.06
	Jul	£606.53	£4,270.59
	Aug	£633.32	£4,903.91
	Sep	£633.32	£5,537.23
	Oct	£628.45	£6,165.68
	Nov	£613.32	£6,779.00
	Dec	£383.67	£7,162.67

copyright Stewardship 2009 t 020 8502 1100 e helpdesk@stewardship.org.uk